MILLIMAN WEBINAR

LEGACY RISKS

Federal Black Lung Liability – Understanding the DOL

1pm - 2pm ET August 12, 2020

Christine M. Fleming, J.D., AIC, ACAS, MAAA Travis J. Grulkowski, FCAS, MAAA Eric L. Klein, J.D.



Presenters



Christine Fleming JD, AIC, ACAS, MAAA Principal, Claims Consultant Milliman Boston



Travis Grulkowski FCAS, MAAA Principal, Consulting Actuary Milliman Milwaukee



Eric Klein JD Principal Beveridge & Diamond Boston



Introduction to the Industry

Black Lung Disease & Brief History

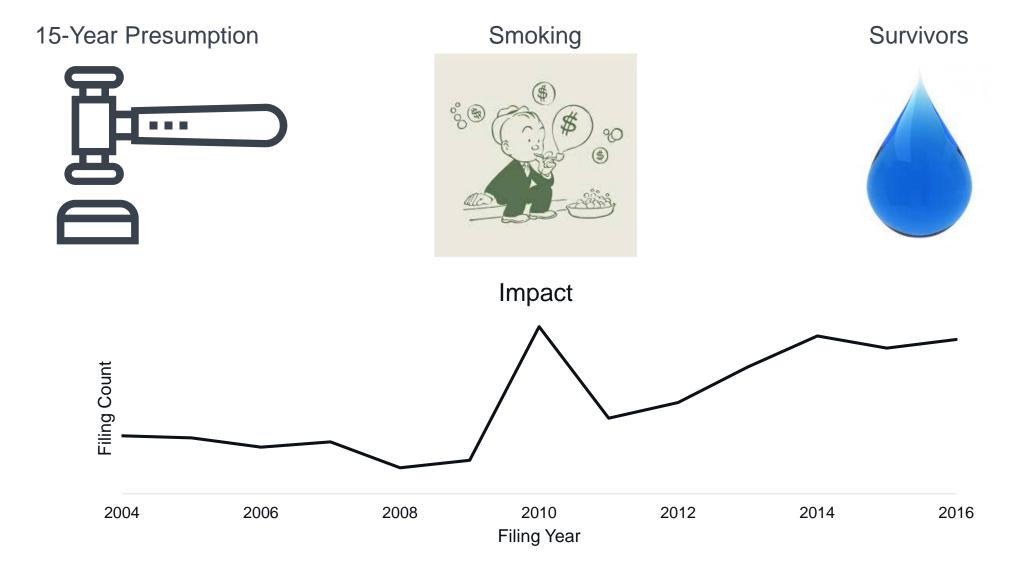


- Simple Coal Workers Pneumoconiosis (CWP) results from inhaling coal mine dust (which differs by type of occupation)
 - Not usually disabling nor presumptively compensable under Coal Act burden is on worker
- Complicated CWP Progressive Massive Fibrosis (PMF)
 - Compensable by presumption under the Coal Act burden on responsible operator (RO)
- "Clinical" vs. "Legal" Definition
- Former workers with CWP and/or PMF compensated via U.S. General Revenues and then ROs

Timeline: Compensation for Black Lung

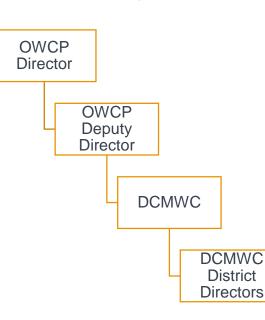
1968	1973	1978	1981	2010
 Coal Act First law passed to provide Black Lung compensation Benefits paid out of U.S. General Revenues (taxes) 	Part C Change • Benefits now paid out of <u>responsible</u> <u>coal operators</u> (RO)	Federal Black Lung Disability Trust Fund (BLDTF) • Helped pay when RO could not (funded by excise tax on coal sales)	 15-Year Presumption Shifted again to claimant in 2001 Asserted CWP to be latent and progressive 	 Byrd Amendment Several key changes (e.g., 15- year presumption restored) Entitlements from filings and refilings have risen steadily since

Affordable Care Act - Byrd Amendment

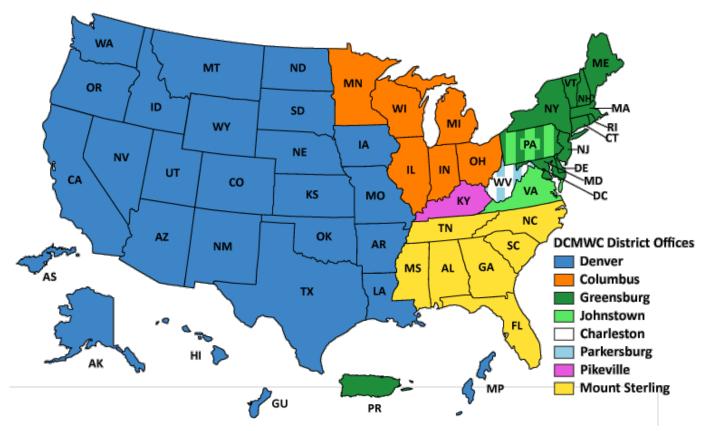


Department of Labor (DOL) – How do they fit in?

- The Office of Workers' Compensation Programs (OWCP) administers the Coal Mine Workers' Compensation Program
 - OWCP regulations
 - Public commentary



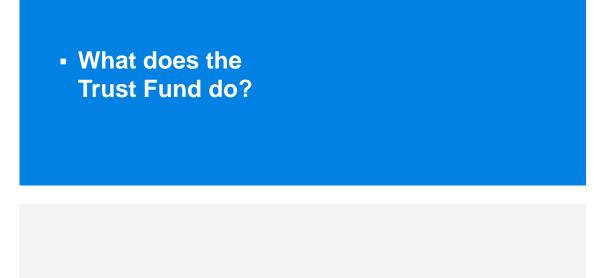
 DCMWC administers claims under the Black Lung Benefits Act of 1973



Federal Black Lung Trust Fund – Role of DOL







 How is the Trust Fund paid for?

Is the Trust Fund self-sufficient?

• Who runs the Trust

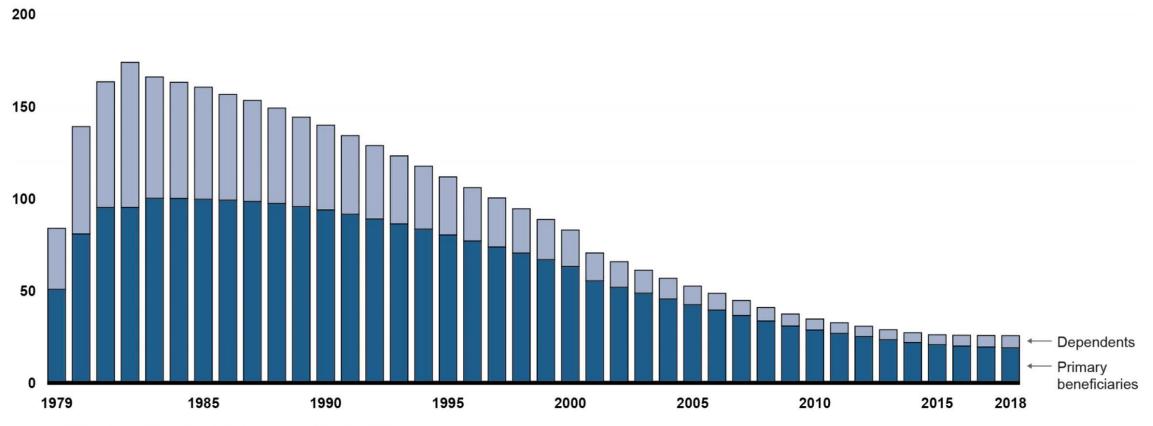
Fund?



The Black Lung Disability Trust Fund: Is it sustainable?

Figure 1: Black Lung Beneficiaries, Fiscal Years 1979 through 2018

Number of beneficiaries (in thousands)



Source: GAO analysis of Department of Labor data. | GAO-19-622T

The Black Lung Disability Trust Fund: Is it sustainable?

Figure 2: Black Lung Disability Trust Fund Simulated Revenue and Black Lung Benefit Payments and Administrative Costs Based on Moderate Case Assumptions, Fiscal Years 2018 through 2050

500 400 300 Benefit payments and costs exceeded revenue Benefit payments and administrative costs 200 **Trust Fund revenue** 100 2018 2020 2025 2030 2035 2040 2045 2050

Source: GAO simulation based on data from the Departments of Labor and Treasury, the Energy Information Administration, and the Office of Management and Budget. | GAO-19-622T

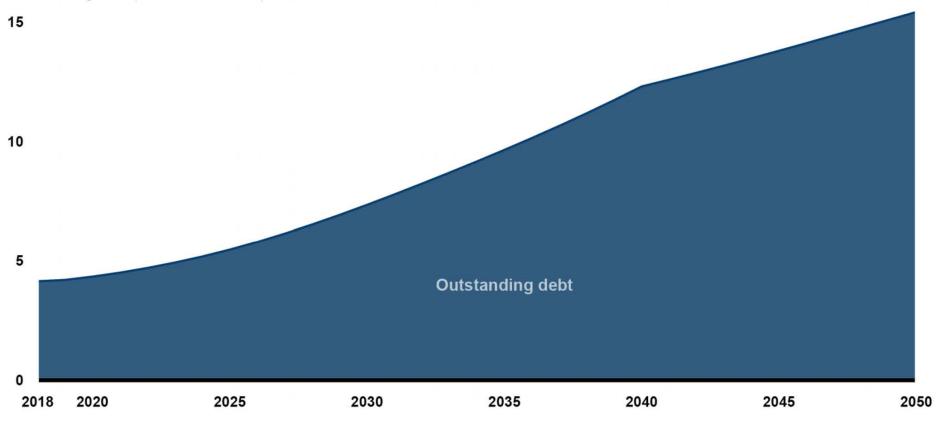
C Milliman

Dollars (in millions)

The Black Lung Disability Trust Fund: Is it sustainable?

Figure 3: Black Lung Disability Trust Fund Simulated Principal Amount of Outstanding Debt to Treasury's General Fund Based on Moderate Case Assumptions, Fiscal Years 2018 through 2050

Outstanding debt (in billions of dollars)



Source: GAO simulation based on data from the Departments of Labor and Treasury, the Energy Information Administration, and the Office of Management and Budget. | GAO-19-622T

The Black Lung Disability Trust Fund: The wrong solution?

Coal operators must secure their Black Lung obligations

2 The Department of Labor determines security requirements, but the law is vague about how 3 DOL now trying to shore up the Trust Fund's finances with massive, sudden security increases

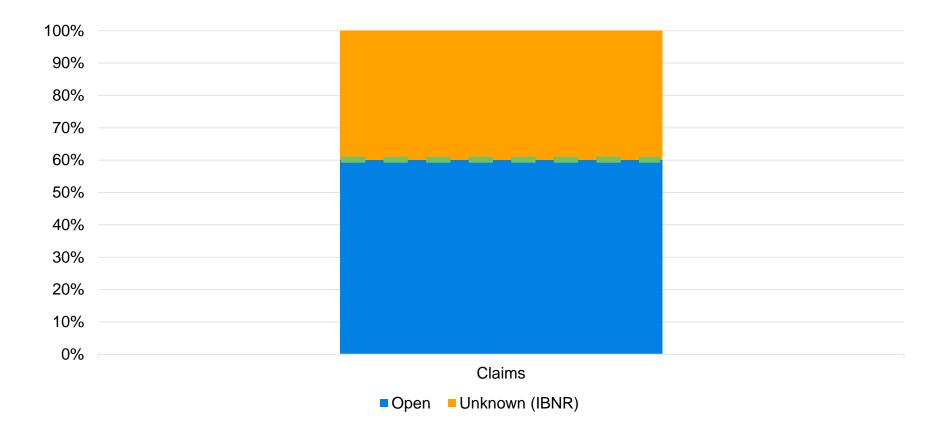
RESULT:

A BIG MESS



Evaluating Future Claim Liabilities

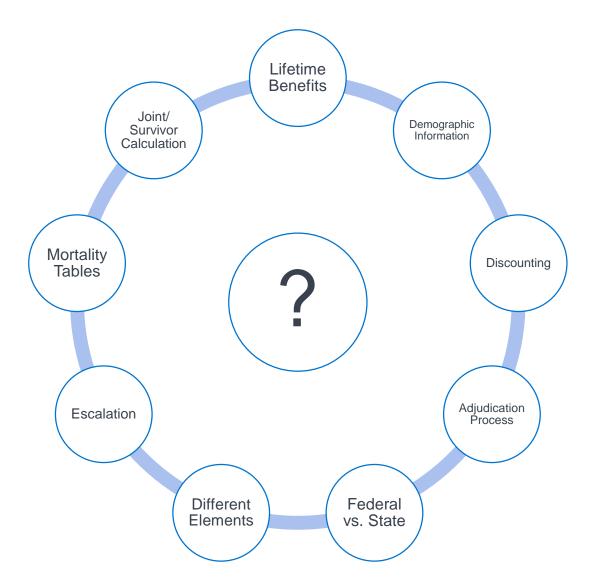






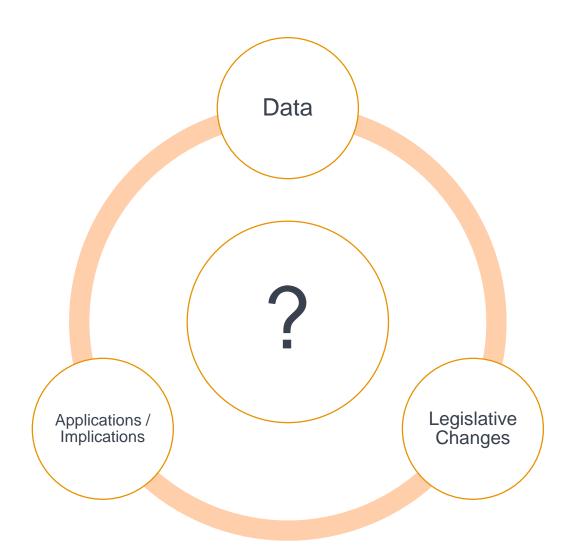
Challenges with Evaluating Known Claims





Challenges with Evaluating Unknown (IBNR) Claims







Department of Labor Database

What's included?

Quarterly data includes:

- Claim Type (Living Miner, Living Widow, Living Dependent)
- Claim Record Number (Filing Number)
- Application Date
- Dates of Birth & Death
- Date of Last Coal Miner Employment (CME)
- State of Last CME
- Number of Dependents
- Trust Fund / Non-Trust Fund Indicator
- Responsible Operator
- Insurance Company
- Decision Information (Number of, as well as individual decision information)

Department of Labor Database

What's NOT included?

Quarterly data does not include:



Financial data







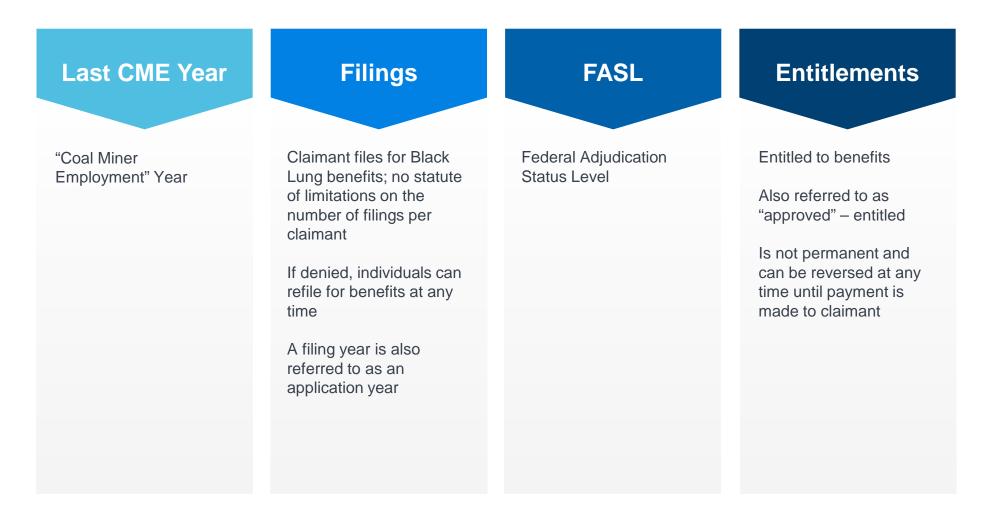
• Workforce (e.g. exposure) information



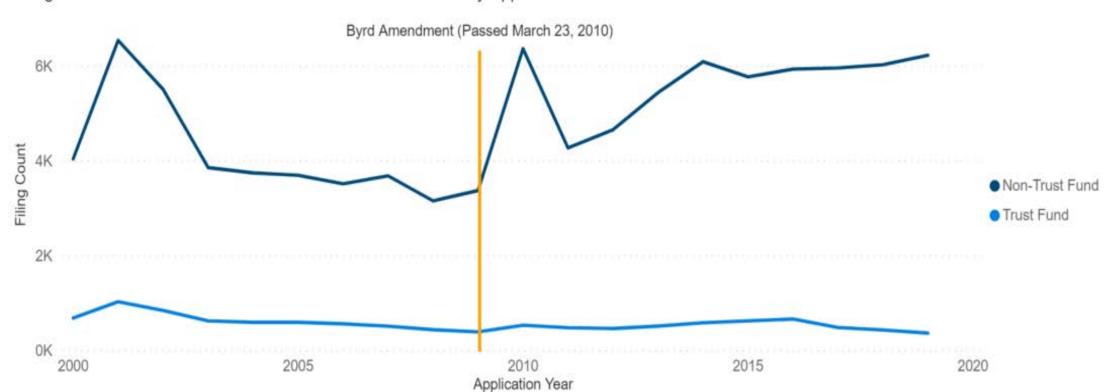
Accurate and timely responsible operator indicators

Department of Labor Database as of June 30, 2020

Terminology

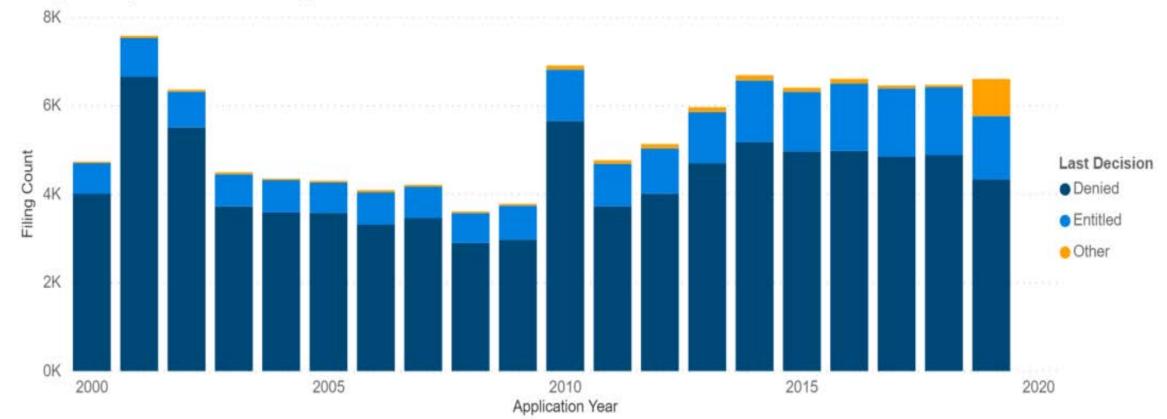


Impact of Byrd Amendment on DOL Data



Filing Count between Trust Fund and Non-Trust Fund Claims by Application Year

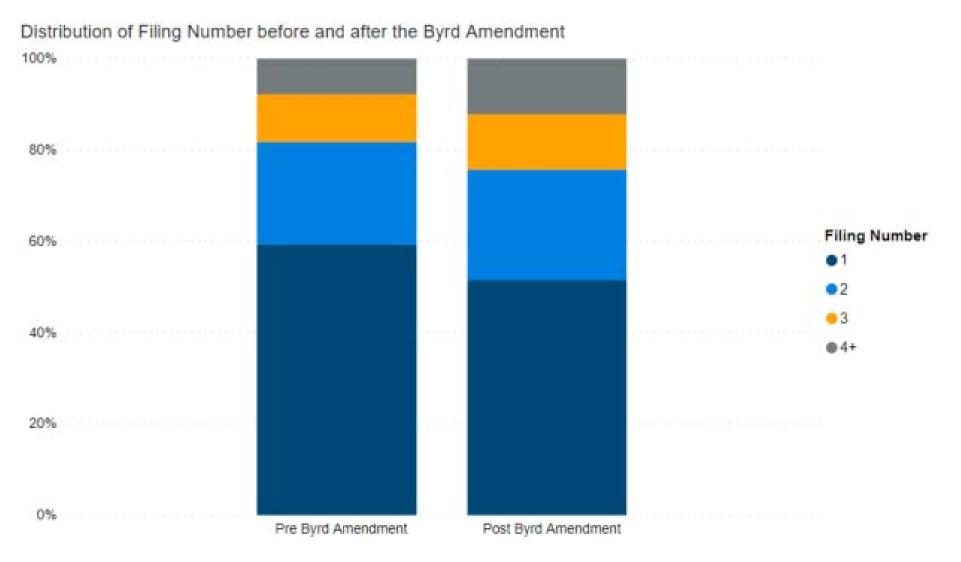
Impact of Byrd Amendment on DOL Data



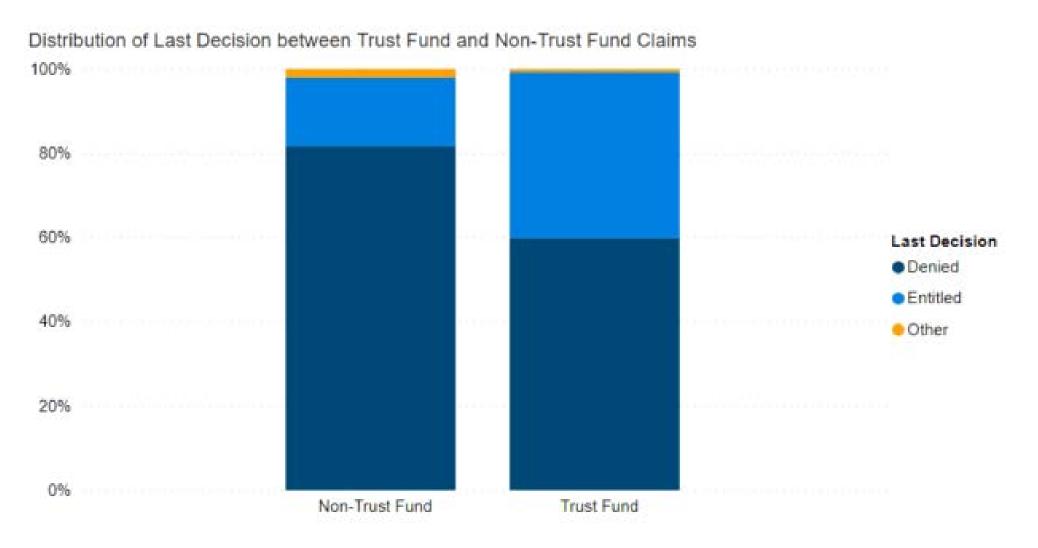
Filing Count by Last Decision and Application Year



Impact of Byrd Amendment on DOL Data



Differences between Trust Fund & Non-Trust Fund Claims



June 30, 2020 DOL Data

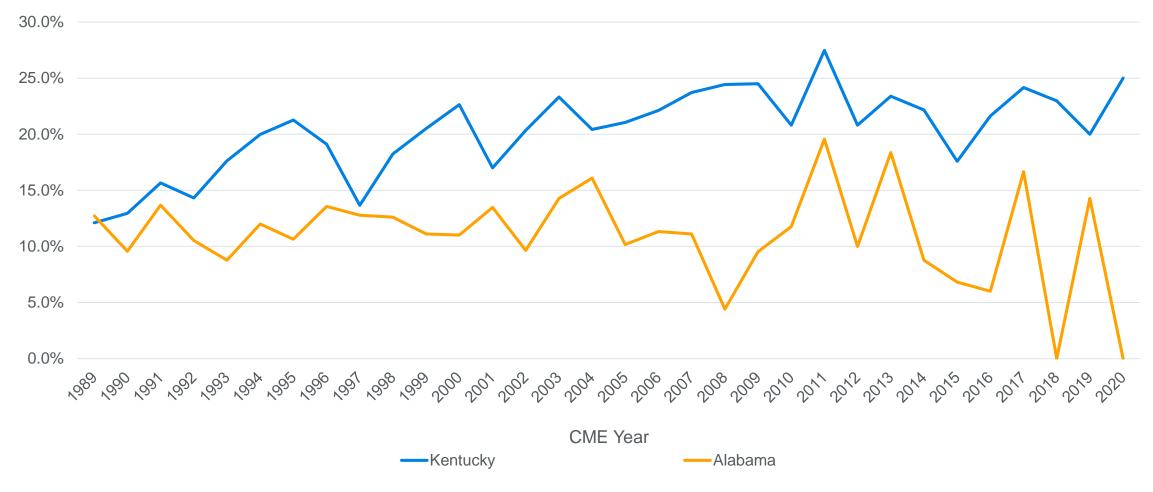
Kentucky vs. Alabama

	Kentucky	Alabama
Claimants Reported to Date	17,343	2,777
Entitled Claims	3,254	319
Historical Entitlement Ratio	18.8%	11.5%
Average Entitlement Ratio Post-Byrd Amendment ¹	22.4%	11.2%
Average Years from First Filing to Entitlement	11.39	11.89

Note: excludes Trust Fund claims and CME Years prior to 1989 ¹ CME Years 2010-2020



Entitlement Ratios | Kentucky vs. Alabama





Department of Labor Database | FASL Study

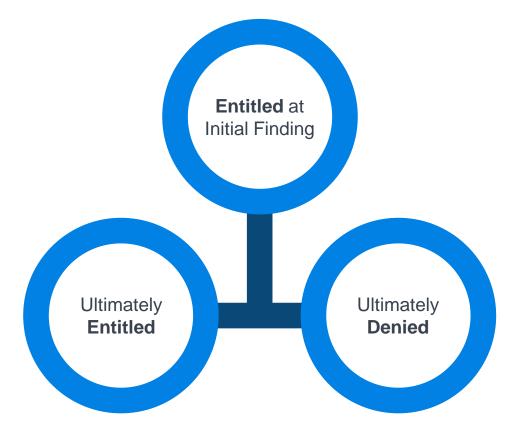
- Federal Adjudication Status Level (FASL) Study used to anticipate the percentage of claims ultimately entitled at a given federal adjudication status level
 - For example, if a claim is denied at the "Initial Finding" level, what is the likelihood of it ending up entitled?
 - Subset application years to better ensure an "ultimate" decision



¹ Initial Decision includes Adjudication Levels of Initial Determination, Conference, Reconsideration/Modification, and Proposed Decision and Order

FASL Factors | Tennessee Example

Adjudication Level	% of Claims Ultimately Entitled	
Initial Finding Entitlement	71%	
Administrative Law Judge Entitlement	95%	



Note: excludes Trust Fund claims

June 30, 2020 DOL Data

Observations & COVID-19 Implications

Month	Filing Count	Entitled Claimant Count	Death Count
Jul-19	600	78	69
Aug-19	588	109	59
Sep-19	613	71	64
Oct-19	663	78	51
Nov-19	527	47	48
Dec-19	477	57	76
Jan-20	451	70	76
Feb-20	484	46	69
Mar-20	535	70	73
Apr-20	107	66	59
May-20	167	51	32
Jun-20	114	41	23









Thank you

Christine Fleming christine.fleming@milliman.com Travis Grulkowski travis.grulkowski@milliman.com Eric Klein eklein@bdlaw.com